

Out think. Out perform.

## **Policy risks**

Tan Sri Muhyiddin Yassin was appointed as the new Prime Minister yesterday and is expected to form a new government under a new ruling coalition Perikatan Nasional with allies such as Gabungan Parti Sarawak (GPS). The sector is susceptible to changes in government policies and delays in public-sector project awards. The previous change in government saw the KLCON Index underperforming the FBM KLCI by 37% over a 1-month period. Maintain our UNDERWEIGHT call on the Construction Sector. Top BUYs are SunCon, AME and Taliworks. Top SELLs are Gamuda and MRCB.

#### Risk of change in government policies

The elevated political uncertainties arising from the change in government and Prime Minister will continue to dampen sentiment on the Construction Sector. It is uncertain at this point if the open tender system to award public-sector projects practiced by the previous government will continue under the new government. The change in the Minister of Works could further delay the roll out of public-sector projects depending on the level of experience of the new Minister in this area and could lead to possible review of projects. But some construction companies with political links could benefit from the change in government, eg, Gabungan AQRS (BUY) and MRCB (SELL).

#### More public-sector projects in Johor possibly

As a former Chief Minister of Johor and Member of Parliament for Pagoh, we believe new Prime Minister Tan Sri Muhyiddin Yassin could favour the implementation of projects in Johor to strengthen his voter base. Implementation of some infrastructure projects, such as the Johor Bus Rapid Transit and Johor Bahru-Singapore Rapid Transit System, could accelerate. Potential construction and concession company beneficiaries with operations in Johor include AME Elite Consortium (BUY), YTL Corp (HOLD), Kimlun Corporation (N-R) and Ranhill Utilities (N-R).

### Delays in infrastructure projects in Penang possibly

The implementation of the Penang Transport Master Plan (PTMP) could be adversely impacted by the change in government. Some components of the project, such as the Bayan Lepas LRT, relies on federal government-guaranteed bonds to fund the construction. The Penang state government has become an opposition state and infrastructure spending for the state could be cut under the new government. Negative for Gamuda, which leads the SRS Consortium (PTMP Project Delivery Partner), if the project implementation is delayed due to lack of government support funds.

## More federal government funding for Sarawak projects possibly

The implementation of Sarawak-based projects could accelerate as Gabungan Parti Sarawak (GPS), which leads the state government, provided crucial support to Muhyiddin to become the new Prime Minister. Hence, there could be additional federal funding support for the development of infrastructure projects in Sarawak ahead of the next state election, which is due to be held by 7 September 2021. Potential beneficiaries are construction and building material suppliers such as Cahya Mata Sarawak (N-R), Sarawak Consolidated Industries (N-R), NAIM Holdings (N-R), Hock Seng Lee (N-R) and KKB Engineering (N-R).

## Maintain our UNDERWEIGHT sector call

We reiterate our UNDERWEIGHT call on the Construction Sector. SunCon remains our top sector BUY given its ability to secure in-house and private-sector projects and its being relatively less reliant on government jobs. Our

#### **Sector Update**

# Construction

## **UNDERWEIGHT** (maintain)

#### Absolute Performance (%)

	1M	3M	12M
AME	-6.8	-13.6	NA
AQRS	-4.7	-13.7	-8.0
Gamuda	-14.2	-10.1	13.4
HSS Eng	-10.8	-11.9	-34.7
IJM Corp	-8.5	-5.8	6.0
MRCB	-14.9	-23.5	-27.4
Pintaras	-15.0	-22.6	-18.7
SunCon	3.3	2.2	6.3
WCT	5.5	-9.1	28.3
Taliworks	-0.6	-6.7	-3.5

#### Relative Performance to KLCI (%)



Source: Affin Hwang, Bloomberg

Loong Chee Wei, CFA (603) 2146 7548 cheewei.loong@affinhwang.com



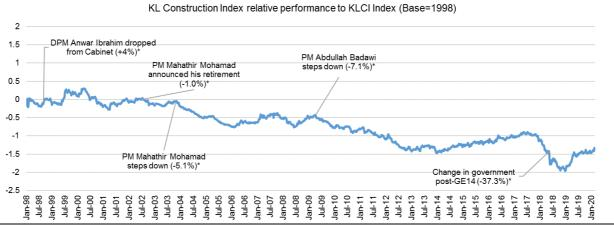
Out think. Out perform.

small-cap top BUYs are AME (industrial properties continue to see good demand) and Taliworks (high dividend yield) among our small-cap top BUYs. Top SELLs are Gamuda and MRCB given uncertainties in winning new contracts.

#### Construction stocks underperformed previously

We observe that the KL Construction Index (KLCON) typically underperformed the KLCI during previous periods of political uncertainty caused by changes in the Prime Minister or government. The KLCON underperformed the KLCI by 5-7% over a 1-month period after the change in Prime Minister in 2003 and 2009. However, the KLCON underperformed the KLCI more severely, by 37%, following the change in government in 2008. Hence, the degree of underperformance for the KLCON could be as severe as 37% with the change in Prime Minister and the government.

Fig 1: Relative performance of KLCON vs KLCI during previous periods of political uncertainty



<sup>\* 1-</sup>month relative performance of the KLCON vs KLCl post-event in brackets Source: Affin Hwang, Bloomberg

### Risk of further delays in rolling out infrastructure projects

The potential change in leadership or government could lead to further delays in rolling out infrastructure projects. Given the uncertainties, we downgrade the sector to an UNDERWEIGHT from Overweight previously.

## Construction peer comparison

Company Name	Stock Code	Rating	Share Pr	TP	Mkt Cap	Core			e EPS th (%)	EV/EBI TDA (x)	P/BV (x)	ROE (%)		Yield %)	RNAV/	Sh Pr discount	TP Discount
			(RM)	(RM)	(RMb)	CY20E	CY21E	CY20E	CY21E	CY20E	CY20E	CY20E	CY20E	CY21E	share	to RNAV	to RNAV
JM CORP	JM MK	HOLD	1.94	2.02	7.0	21.6	18.6	4.9	16.4	9.8	0.6	3.0	3.1	3.1	2.75	29.5	0
GAMUDA	GAMMK	SELL	3.31	3.00	8.3	13.1	13.6	(7.6)	(3.6)	9.9	1.1	7.4	3.6	3.6	4.34	23.7	0
MRCB	MRC MK	SELL	0.57	0.53	2.5	79.9	81.9	(191.9)	(2.5)	32.8	0.5	0.7	3.1	3.1	0.97	41.2	40
WCT	WCTHG MK	HOLD	0.65	0.71	0.9	9.9	7.8	(24.6)	24.8	11.8	0.3	2.7	2.6	2.6	1.92	66.1	50
SUNWAY CONSTRUCTION	SCGB MK	BUY	1.87	2.20	2.4	16.2	15.3	12.0	5.9	8.9	3.6	22.3	4.3	4.8	2.45	23.7	10
AME ELITE	AMEMK	BUY	1.65	2.28	0.7	11.1	10.0	20.8	10.8	6.7	1.1	9.6	1.8	2.0	3.24	49.1	30
GABUNGAN AQRS	AQRS MK	BUY	1.01	1.16	0.5	10.0	8.6	46.4	16.9	9.2	1.5	9.4	4.0	4.0	2.02	50.0	30
PINTARAS	PINT MK	BUY	2.90	4.04	0.5	8.3	8.1	18.9	1.6	4.3	1.4	16.3	6.9	6.9	NA	NA	NA
TALIWORKS	TWK MK	BUY	0.83	1.18	1.7	18.6	24.2	81.1	(23.2)	13.0	1.7	9.1	8.0	8.0	1.30	36.2	10
HSS ENGINEERING	HSS MK	HOLD	0.71	0.73	0.3	20.6	18.8	>100	9.6	10.2	1.5	7.4	0.0	0.0	NA	NA	NA
Average					24.9	16.5	15.8	7.5	3.9	10.7	1.3	5.0	3.7	3.8	2.37	39.9	21

Source: Bloomberg, Affin Hwang forecasts

Note: Pricing as of close on 28 February 2020

#### **Key risks**

Key upside risks to our negative view on the sector are (1) no change in government and leadership, easing political uncertainties; (2) acceleration in the award of government projects; and (3) major infrastructure projects are revived.



Out think. Out perform.

## **Key focus charts**

Fig 2: Construction order book at end-3Q19

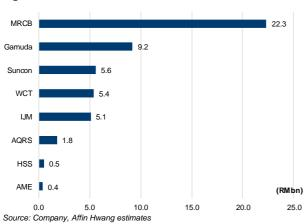
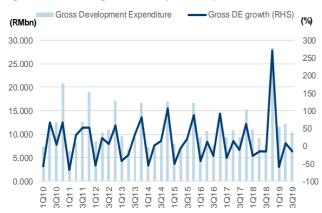


Fig 4: Government gross development expenditure



Source: Ministry of Finance

Fig 6: Aggregate construction core net profit and yoy change

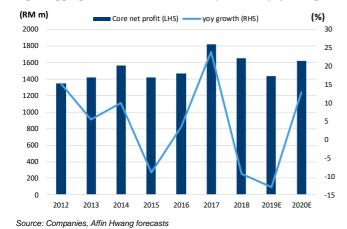
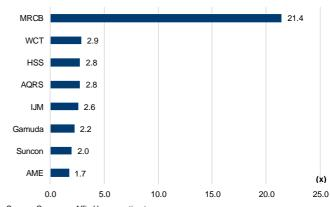


Fig 3: Order book/revenue at end-3Q19



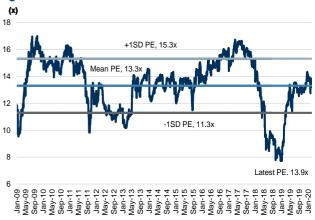
Source: Company, Affin Hwang estimates

Fig 5: Infrastructure works to be awarded in 2019 onwards

Project	Estimated cost (RMbn)
Penang Transport Master Plan (PTMP)	32
Bandar Malaysia infrastructure	21
Klang Valley MRT Line 3 - Circle Line (MRT3)	21
KL-Singapore High Speed Rail - Fast Train	20
Pan Borneo Highway Sabah (PBH)	13
East Coast Rail Link subcontracts	8
Sarawak Water Grid Phase 1	8
Sarawak Coastal Highway	5
Sarawak Second Trunk Road	6
Labuan Bridge	4
Johor Bahru-Singapore Rapid Transit System	3
Others	10
Total	146

Source: Affin Hwang estimates, various media, eg, The Star and The Edge Financial Daily

Fig 7: KL Construction Index 12-month forward PER



Source: Bloomberg, Affin Hwang forecasts



Out think. Out perform.

### Important Disclosures and Disclaimer

**Equity Rating Structure and Definitions** 

BUY Total return is expected to exceed +10% over a 12-month period

HOLD Total return is expected to be between -5% and +10% over a 12-month period

SELL Total return is expected to be below -5% over a 12-month period

NOT RATED Affin Hwang Investment Bank Berhad does not provide research coverage or rating for this company. Report is intended as information only and not as a

recommendation

The total expected return is defined as the percentage upside/downside to our target price plus the net dividend yield over the next 12 months.

**OVERWEIGHT** Industry, as defined by the analyst's coverage universe, is expected to outperform the KLCI benchmark over the next 12 months

NEUTRAL Industry, as defined by the analyst's coverage universe, is expected to perform inline with the KLCI benchmark over the next 12 months

UNDERWEIGHT Industry, as defined by the analyst's coverage universe is expected to under-perform the KLCI benchmark over the next 12 months

This report is intended for information purposes only and has been prepared by Affin Hwang Investment Bank Berhad (14389-U) ("the Company") based on sources believed to be rel judgment. Such sources have not been independently verified by the Company, and as such the Company does not give any guarantee, representation or warranty (expressed or implie information and/or opinion provided or rendered in this report. You should obtain independent financial, legal, tax or such other professional advice, when making your independent asses report and the risks involved, before investing or participating in any of the securities or investment strategies or transactions discussed in this report. Facts, information, estimates, views may not reflect information known to, and may present a differing view expressed by other business units within the Company, including investment banking personnel and the same are Company, be liable in any manner whatsoever for any consequences (including but are not limited to any direct, indirect or consequential losses, loss of profit and damages) arising from rendered in this report. Under no circumstances shall this report be construed as an offer to sell or a solicitation of an offer to buy any securities. The Company is directors, its employees and their respective associates may also act as market maker, may have assumed an under or seek to perform investment banking services, advisory and other services relating to the subject company/entity mentioned in this report, and may also make investment bankare received compensation for the services provided from the subject company/entity covered in this report. No part of the research analyst's compensation or benefit was, is or will be views expressed in this report. Employees of the Company may serve as a board member of the subject company/entity covered in this report.

Third-party data providers make no warranties or representations of any kind relating to the accuracy, completeness, or timeliness of the data they provide and shall not have any liability

This report, or any portion thereof may not be reprinted, sold or redistributed without the written consent of the Company.

This report is printed and published by:
Affin Hwang Investment Bank Berhad (14389-U)
A Participating Organisation of Bursa Malaysia Securities Berhad

22nd Floor, Menara Boustead, 69, Jalan Raja Chulan, 50200 Kuala Lumpur, Malaysia.

T:+603 2146 7544/7481/7487 F:+603 2146 7630 research@affinhwang.com

www.affinhwang.com